Liquid Trade Waste

Motor Trades

Category 2 Classification B



Definition

Liquid trade waste (LTW) is any discharge to a sewerage system other than domestic waste from a hand wash basin, shower, bath or toilet.

Central Coast Council is referred to as Council.

Introduction

This Fact Sheet is provided to assist you to treat and dispose of liquid trade waste in an efficient and approved manner.

For further information, please contact Council's Trade Waste Section on 1300 463 954

For LTW application forms, refer to www.centralcoast.nsw.gov.au.

Activities

Mechanical repair activities include the following facilities:

- A stand-alone garage
- A stand-alone mechanical workshop
- A service station workshop
- Lawnmower repairers that conduct mechanical repairs only and no other processes
- Motor boat repairers that conduct mechanical repairs only and no other processes
- Pre-treatment
- A collection well and non-emulsifying pump must be provided to collect:
- Water used for washing of mechanical equipment or parts
- Floor wash down

What pre-treatment is required?

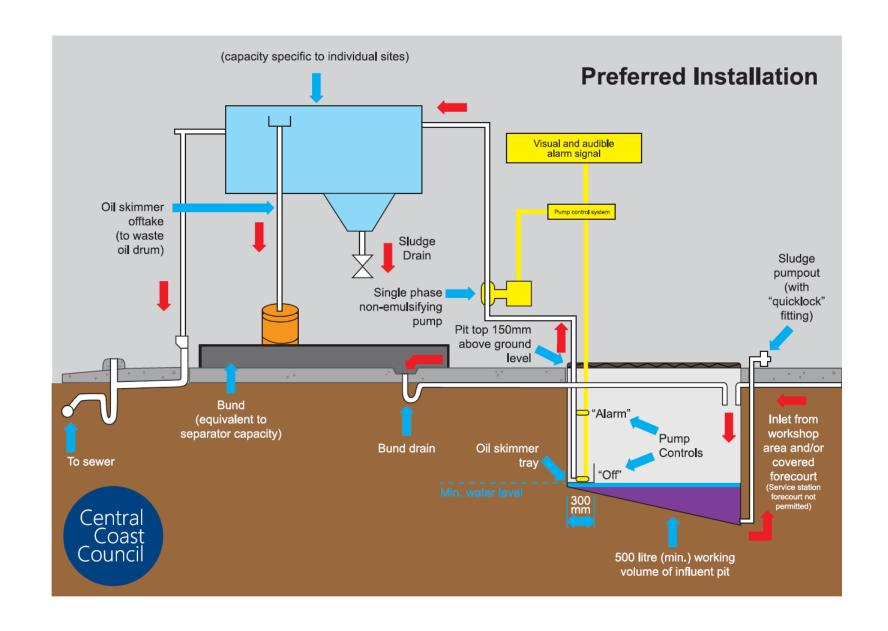
The installation required to treat the waste water is a coalescing plate interceptor (CPI/CPS) with a minimum capacity of a 1000 L/h or a vertical gravity separator (VGS) or hydrocyclone separation system (HSS) sized according to the influent flow rate.

If your flow rate exceeds 1000 L/h, you will require a larger capacity and must provide supporting information regarding sizing and recommended maintenance schedule.

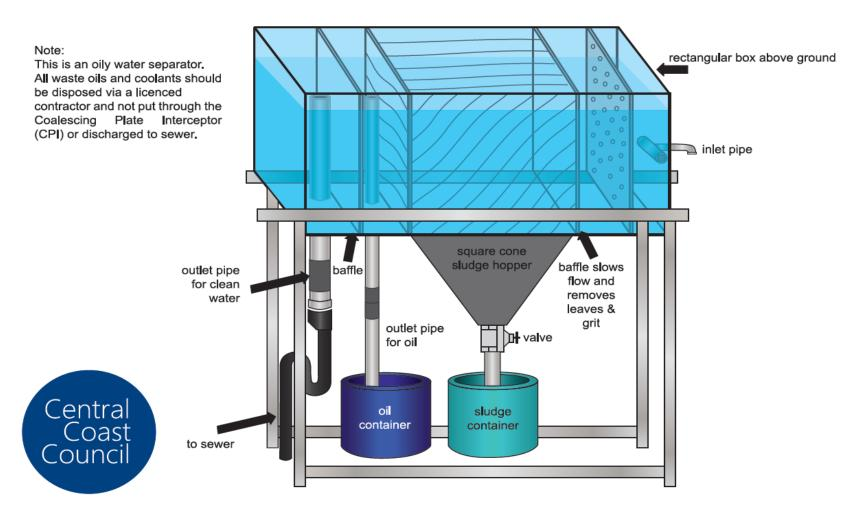
Make sure the unit is correctly installed, and where applicable the distributer or supplier must be able to guarantee supply of parts and service maintenance.

- Fit a basket arrestor or screen to all floor wastes that drain to the sewerage system, to strain out gross solids such as rags and packaging.
- If you cannot avoid using detergents, use only quick-break detergents, as oil arrestors are more efficient if detergents are not used.
- Clean using high water pressure where possible.
- Use only non-emulsifying pumps to pump the liquid waste to the separator.
- Do not discharge degreaser into the sewerage system.

NOTE: Double and triple interceptor pits and general purpose pits are not approved or appropriate pre-treatment equipment units for this type of wastewater.



Coalescing Plate Interceptor (CPI)



Stormwater

The wash area must be roofed to exclude rainwater from the sewerage system.

Make sure stormwater is diverted away from the wash area(s).

Housekeeping practices

- If you cannot avoid using detergents, use only quick-break detergents, to assist the separation process where any type of oil arrestor is used as pre-treatment
- Dry clean oil spills prior to wash down
- Scrape up grease blobs before wash down
- Consider using screens to exclude nuts, washers and the like from the pump intake
- Use only cleaning compounds that are compatible with the pre-treatment system
- Store oils, chemicals and solvents in a separate bunded area that cannot drain to the sewerage or stormwater systems

 Do not discharge petrol, diesel fuel, discrete oil, kerosene, solvents or any other flammable and/or explosive substances into the sewerage or stormwater system

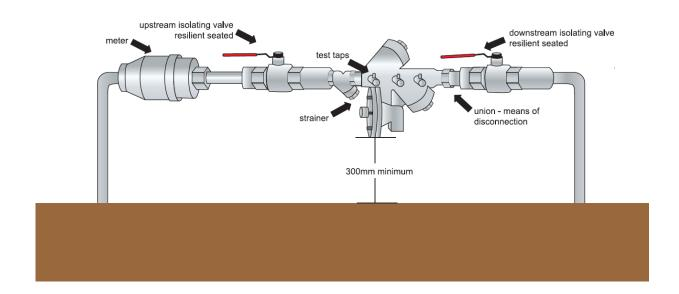
Plumbing requirements

All plumbing should be installed as per Australian Standards AS/NZS 3500.2:2003 Plumbing and drainage – Sanitary plumbing and drainage.

For public health reasons, install all suitable backflow protection measures (or Mains Containment Protection) on the incoming water supply to the property. Such measures must be a Reduced Pressure Zone Device. Zone protection for prevention of backflow is recommended. The backflow protection measures must be approved and registered with Council.



Typical installation of Backflow Prevention Device



Business types

Activity	Characteristics of waste	Minimum Pre-Treatment Required
 Auto dismantler Bus/Coach depot wash bay area Car detailing Mechanical workshop Service stations (workshop only) Vehicle washing (commercial-manual cleaning) Vehicle washing (automatic robots) self service Vehicle washing (including engine degreasing) 	Oil, Grease, Suspended Solids, Petroleum Hydrocarbons, Metals, Solvents, Detergents Kerosene	Basket arrestor. Collection pit minimum capacity 300L. An oil interceptor/separator, sized accordingly.* Kerosene and solvents, if used, are not permitted into the sewer Reuse of wash water
 Equipment hire company Construction Equipment maintenance 	Oil, Grease, Suspended Solids, Detergent, Kerosene	Basket arrestor. A general purpose pit or a solids settlement pit minimum size 1000L, an oil interceptor/separator, sized accordingly.* Kerosene is not permitted into the sewer.
Engine/gearbox reconditioning parts washing	Oil, Grease, Suspended Solids, Detergent, Kerosene, Lead	Basket arrestor. Collection pit minimum capacity 300L. An oil interceptor/separator, sized accordingly.* Kerosene is not permitted into sewer. Acid cracking, pH correction facility may be required.

Activity	Characteristics of waste	Minimum Pre-Treatment Required
Panel beater/spray painting	Oil, Grease, Suspended Solids	Basket arrestor. Collection pit minimum capacity 300L. An oil interceptor/separator, sized accordingly.* Discharge from a spray booth area is not permitted. Paint solvents, thinners are not permitted into the sewer.
Radiator repair	Suspended Solids, pH, Metal	 Solids settlement pit. Metal removal and pH adjustment may be required before discharge to sewer. Capture the radiator fluid in a tray or container before removing the radiator from the vehicle. Where possible, re-use radiator fluid, otherwise capture and store it for off-site removal by an EPA licenced contractor. Floor must be bunded to prevent spillage draining to sewer.
Service station covered forecourtBus/Coach depot refuelling bay	Exempt	Refer to Department of Industry Water, Water Circulation No. LWU13

^{*}An oil interceptor/separator should be of an approved type such as a coalescing plate interceptor, a vertical gravity separator or hydrocyclone separation system sized accordingly to the influent flow rate. Nominal size is 1000 L/h. Only "quick-Break" detergents should be used. Refer to separate documents for installation requirements and other information on this equipment.

Wash area must be roofed, bunded and graded to exclude stormwater.



Application to Discharge Liquid Trade Wastes into Council's Sewerage System

OFFICE USE ONLY

CATEGORY 1:	TEGORY 1: CATEGORY 2:			Debtor:			
Date:	Fee Paid \$		Licence No:	Licence No:		нот кеу:	
For further enquiries on the application process, please contact the Liquid Trade Waste Supervisor on 4350 5515.							
Business Trading Name							
Development Application	ppment Application No. Lot No.		D.P.		Parcel N	0.	House No.
Street			Suburb	- 1			Postcode
Property Owner's Name					Telephone No. / Email		
Address							
Applicant's Name (if different from Property Owner)					Telephone No. / Email		
Applicant's Address (if different from Property Owner)							
Occupier's Name (if different from Property Owner)				Telephone No. / Email			
Principal Business Activity	ty						
Please supply a brief state	ment of the bu	siness type and	d processes g	enerating liqu	id trade w	aste e.g. restaurant, mech	anical workshop.
Any water supply meter being installed? Yes No	peing installed?				Meter location		
EXISTING / PROPOSED EQUIPMENT (GREASE ARRESTOR, BASKET ARRESTOR, COOLING PIT, CPI, VGS, ETC)							
Туре	Size/flow rate						
PROPOSED CLEANING SCHEDULE OF PRE-TREATMENT EQUIPMENT AND NAMES OF CONTRACTORS USED							
Pre-treatment equipment				Frequency (weeks)			
Name of Contractor				Contact number			
Location of pre-treatment device (sample point if required, CPI, VGS)							
Refer to Council's <u>Liquid Trade Waste Policy</u> for the Liquid Trade Waste Quality Standards, which lists pollutants and their allowable limits							

SUBSTANCES PROHIBITED FROM BEING DISCHARGED TO THE SEWERAGE SYSTEM

The following substances are prohibited from being discharged to the sewerage system:

- organochlorine weedicides, fungicides, pesticides, herbicides and substances of a similar nature and/or wastes arising from the preparation of these substances
- organophosphorus pesticides and/or waste arising from the preparation of these substances
- any substances liable to produce noxious or poisonous vapours in the sewerage system
- organic solvents and mineral oil
- any flammable or explosive substances
- discharges from 'Bulk Fuel Depots'
- chromate from cooling towers
- natural or synthetic resins, plastic monomers, synthetic adhesives, rubber and plastic emulsions
- rain, surface, seepage or subsoil water, unless specifically permitted
- solid matter
- any substance assessed as not suitable to be discharged to the sewerage system
- waste liquids that contain pollutants at concentrations which inhibit the sewage treatment process refer National Wastewater Source Management Guideline, July 2008, WSAA
- any other substances listed in a relevant regulation.

any other substances listed in a relevant regulation.	
CHECKLIST FOR APPLICATIONS	
 Completed application with owner's signature Two copies of plans showing: Details and location of all processes, tanks, pits an commercial waste Details, location, capacity / dimensions, material of treatment facilities Details of pipes and floor drainage conveying the Stormwater drainage plan 	f construction and lining of the proposed pre-
 3. Nature of processes of the business attached 4. Any other relevant supporting documents e.g. • Environmental Impact Statement • Consultant's Report • EPA consideration / restrictions • Details of chemicals being used and SDS 	
Signature of Property Owner/s	
Owner's authorisation to making the application is mandator. Please note that the owner of the property will be billed for a provided and it is the owner's responsibility to pay such fees arrange to recover such fees and charges through the lease a	vater supply, sewerage and liquid trade waste services and charges within the period specified. The owner may
The applicant should be aware that approval of this application a variation to the approval. This will be dependent on the avoid future approval must not be assumed. However, alerting the assist the Council in planning future sewage management and	ailable capacity of the sewerage system at that time and any Council to the applicant's future plans and proposals may
Signature of occupier / applicant	
Position in company	Date