# The Entrance Community Centre

# Front of the facility



### **Building A Classroom**




### Building C Workshop





### Building D Dance Studio





Building E Training Room 2 (includes access to kitchenette not pictured)



#### **Toilet Block**



**Outdoor Common Areas** 





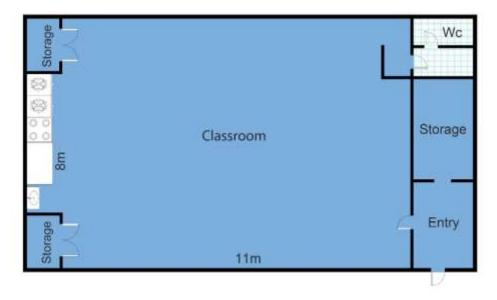




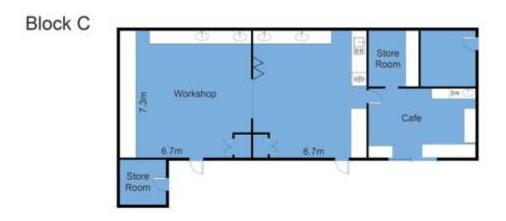
Location



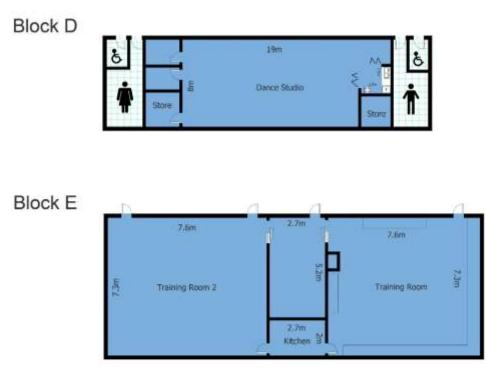
## Block A



The Entrance Community Centre Corner of Battley Ave and Oakland Rd, The Entrance



Corner of Battley Ave and Oakland Rd, The Entrance



The Entrance Community Centre Corner of Battley Ave and Oakland Rd, The Entrance

Chairs	Building A – 80 Building C – 60 Building D – 100 Building E - 40
Tables	Building A – 10 Large rectangle Building C – 12 large, 11 small rectangle Building D – 18 large, 4small rectangle Building E - 3 X-large rectangle
Capacity	Building A – 40 Building C – 50 Building D – 50 Building E - 30