### AMENDED REPORT

**Item No:** 5.5

**Title:** Investment Report for June 2019

**Department:** Finance

22 July 2019 Ordinary Council Meeting

Trim Reference: F2004/06604 - D13594512

Author: Carlton Oldfield, Unit Manager, Financial Services

Executive: Craig Norman, Chief Financial Officer



### **Report Purpose**

To present the monthly report on the investment portfolio as required in accordance with cl. 212 of the *Local Government (General) Regulation 2005*.

### **Summary**

This report details Council's investments as at 30 June 2019.

#### Recommendation

That Council receive the report on Investment Report for June 2019.

#### **Background**

Council's investments are made in accordance with the *Local Government Act 1993, Local Government (General) Regulation 2005*, the investment policy adopted at the Ordinary Council Meeting on 27 November 2017, Ministerial Investment Order issued February 2011 and Division of Local Government (as it was then known) Investment Policy Guidelines published in May 2010.

#### **Current Status**

Council's current cash and investment portfolio totals \$472.85million at 30 June 2019.

Source of Funds	Value (\$'000)
Investment Portfolio	\$455,661
Transactional accounts and cash in hand	\$27,191
Total	\$472,852

This investment report will focus on the investment portfolio of \$445.66 million.

Cash flows are managed primarily through term deposit and floating rate note maturities, with a net outflow of \$ 20.49 million in Council's total funds in June 2019.

Total net return on the portfolio for Council, in June was \$ 701K, comprising entirely of interest earnings. The total value of the Council's investment portfolio as at 30 June 2019 is outlined in Table 1 below.

Table 1 – Portfolio movement

Description	2017-18 Financial Year \$'000	Quarter 1 2018/19 \$'000	Quarter 2 2018/19 \$'000	Quarter 2 2018/19 \$'000	Quarter 4 2018/19 \$'000	FYTD 2018/19 \$'000
Opening Balance	409,890	467,254	470,791	470,628	493,455	467,254
Movement for the period	57,364	3,537	-163	22,827	-47,794	-21,593
Closing Balance	467,254	470,791	470,628	493,455	445,661	445,661
Interest earnings	11,625	3,196	3,280	3,572	2,916	12,965

Council's investments are evaluated and monitored against a benchmark appropriate to the risk (Standard and Poor's BBB long term or above) and time horizon of the investment concerned. Council's investment portfolio includes rolling maturity dates to ensure that Council has sufficient funds at all times to meet its obligations. A summary of the term deposit and floating rate notes maturities are listed in Table 2 below.

**Table 2 - Investment Maturities** 

Time Horizon	Percentage Holdings	Maturity on or before	Value \$'000
At Call	3.55%	Immediate	15,812
Investments			
0 - 3 months	30.68%	Sep-2019	136,750
4 - 6 months	16.83%	Dec-2019	75,000
7 - 12 months	27.85%	Jun-2020	124,098
1 - 2 years	8.75%	Jun-2021	39,000
2 - 3 years	5.61%	Jun-2022	25,000
3 - 4 years	2.24%	Jun-2023	10,000
4 - 5 years	4.49%	Jun-2024	20,000
<b>Total Investments</b>	96.45%		429,848
<b>Total Portfolio</b>	100.00%		445,661

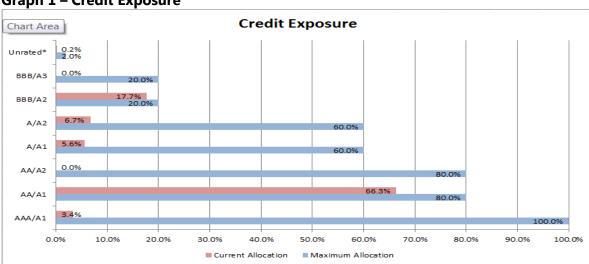
The investment portfolio is concentrated in AA/A1 above (69.71%), A/A2-A1 (12.34%) and BBB/A2-A3 (17.73%).

The investments in AA/A1 are of a higher credit rating and BBB/A2 represented the best returns at the time of investment within Policy guidelines. Financial institutions issuing fixed

income investments and bonds are considered investment grade (IG) if its Long Term credit rating is BBB or higher by Standard and Poor (S&P).

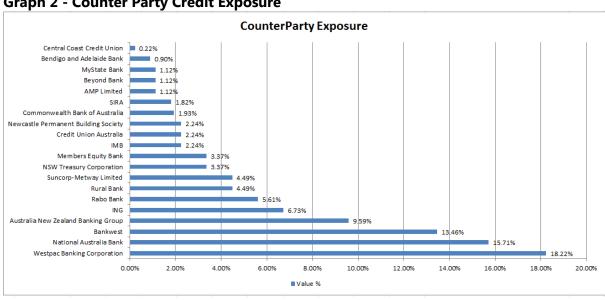
Council continues to monitor the portfolio and manage investments taking into consideration credit ratings of financial institutions, interest rates offered for the maturity dates required and the amount of our investment portfolio already held with each financial institution.

The current spread of investments is listed in Graph 1 and counter party credit exposure is listed in Graph 2.



Graph 1 – Credit Exposure

- AA/A1: Council has provided security for self-insurance by way of a term deposit invested in an ADI (with a short term S & P rating of A1) through State Insurance Regulatory Authority (formerly WorkCover NSW). This security has been included as part of Council's investment portfolio. Council regularly conducts a review to identify the optimal security providing Council with the best return possible.
- Unrated: Unrated investment comprises of a term deposit with Central Coast Credit Union



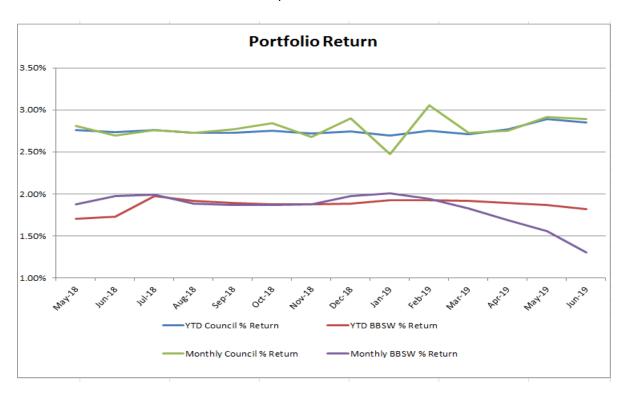
**Graph 2 - Counter Party Credit Exposure** 

#### **Green Investments**

Council continues to look for 'Green' investment opportunities subject to prevailing investment guidelines. A list of current green investments held is contained on the investment listing, highlight in green. For the month of June, there have been no new green investments undertaken.

#### **Portfolio Return**

Interest rates on investments in the month, ranged from 2.01% to 3.50%, all of which exceeded the monthly Bank Bill Swap Rate (BBSW) benchmark of 1.30%. The annualised financial year to date return for June of 2.85% for Central Coast Council is favourable compared to benchmark bank bill swap (BBSW) *financial year to date* calculated Bank Bill Index of 1.82% as shown in Graph 3 - Portfolio returns.



## **Council's portfolio by Source of Funds**

Council is required to restrict funds received for specific purposes. Restricted funds consist of funds in the investment portfolio and in transactional accounts as follows:

Source of Funds	Value (\$'000)
Investment Portfolio	\$445,661
Transactional accounts and cash in hand	\$27,191
Total	\$472,852

## 5.5 Investment Report for June 2019 (contd)

Restricted Funds	\$406,087
Unrestricted Funds	\$66,765

Attachment 1 details Investments by Type held by Council at 30 June 2019 and Attachment 2 details Restrictions for Council by fund as at 31 May 2019

The restrictions for June 2019 will be finalised after completion of the financial statements for the year ending 30 June 2019.

# **Link to Community Strategic Plan**

**Choose Priority** 

## **Goal G: Good governance and great partnerships**

G4: Serve the community by providing great customer experience, value for money and quality services.

#### **Attachments**

1	Summary of Investments by Type at 30 June 2019	D13594438
2	Summary of restrictions as at 31 May 2019	D13594439

Central Coast Council Summary of Investments as at 30-June-2019							
Financial Institution	Type of investment	Short Term Rating	Long Term Rating	Maturity Date	Portfolio Balance \$	As a % of the total Portfolio	Interest Rate %
CASH AT CALL:							
Westpac Banking Corporation	Corporate Investment Account	A1	AA	Daily	7,210,742	1.62%	1.60%
Bankwest	At Call Deposit	A1	AA	Daily	1,578	0.00%	1.75%
Commonwealth Bank of Australia	Business On-line Saver	A1	AA	Daily	8,600,000	1.93%	1.20%
Total Cash At Call					15,812,320	3.55%	
TERM DEPOSITS, FLOATING RATE NOTES & BO	ONDS:						
Bankwest	Term Deposit	A1	AA	03-Jul-2019	10,000,000	2.24%	2.80%
Credit Union Australia	Term Deposit	A2	BBB	03-Jul-2019	10,000,000	2.24%	2.82%
Rural Bank	Term Deposit	A2	BBB	09-Jul-2019	10,000,000	2.24%	2.85%
Bankwest	Term Deposit	A1	AA	17-Jul-2019	10,000,000	2.24%	2.78%
Suncorp-Metway Limited	Term Deposit	A1	A	19-Jul-2019	10,000,000	2.24%	2.76%
Australia New Zealand Banking Group	Floating Rate Note	A1	AA	25-Jul-2019	2,750,000	0.62%	BBSW + 0.82%
Rural Bank	Term Deposit	A2	BBB	06-Aug-2019	10,000,000	2.24%	2.85%
National Australia Bank	Term Deposit	A1	AA	19-Aug-2019	10,000,000	2.24%	2.80%
MyState Bank	Term Deposit	A2	BBB	03-Sep-2019	5,000,000	1.12%	2.85%
National Australia Bank	Term Deposit	A1	AA	03-Sep-2019	5,000,000	1.12%	2.80%
Beyond Bank	Term Deposit	A2	BBB	12-Sep-2019	5,000,000	1.12%	2.20%
Members Equity Bank	Term Deposit	A2	BBB	12-Sep-2019	5,000,000	1.12%	2.10%
National Australia Bank	Term Deposit	A1	A	13-Sep-2019	10,000,000	2.24%	2.01%
IMB	Term Deposit	A2	BBB	14-Sep-2019	10,000,227	2.24%	2.10%
AMP limited	Term Deposit	A1	A	15-Sep-2019	5,000,000	1.12%	2.30%
Suncorp-Metway Limited	Term Deposit	A1	A	15-Sep-2019	5,000,000	1.12%	2.05%
National Australia Bank	Term Deposit	A1	AA	17-Sep-2019	10,000,000	2.24%	2.64%
Westpac Banking Corporation	Term Deposit	A1	AA	24-Sep-2019	4,000,000	0.90%	3.20%
Bankwest Sanking Corporation	Term Deposit	A1	AA	02-Oct-2019	10,000,000	2.24%	2.66%
Australia New Zealand Banking Group	Term Deposit	A1	AA	15-Oct-2019	10,000,000	2.24%	2.77%
Bankwest	Term Deposit	A1	AA	16-Oct-2019	10,000,000	2.24%	2.68%
Bankwest	Term Deposit	A1	AA	30-Oct-2019	10,000,000	2.24%	2.69%
Australia New Zealand Banking Group	Term Deposit	A1	AA	12-Nov-2019	10,000,000	2.24%	2.78%
Westpac Banking Corporation	Term Deposit	A1	AA	25-Nov-2019	10,000,000	2.24%	2.73%
ING	Term Deposit	A2	Α Α	13-Dec-2019	5,000,000	1.12%	2.83%
National Australia Bank	Term Deposit	A1	AA	16-Dec-2019	10,000,000	2.24%	2.70%
National Australia Bank	Term Deposit	A1	AA AA	15-Jan-2020	10,000,000	2.24%	2.78%
Bankwest		A1	AA	20-Jan-2020		2.24%	2.60%
Central Coast Credit Union	Term Deposit				10,000,000	0.22%	2.75%
	Term Deposit	Unrated	Unrated	15-Feb-2020	1,000,000		
ING	Term Deposit	A2	A	26-Feb-2020	5,000,000	1.12%	2.75%
Australia New Zealand Banking Group	Term Deposit	A1	AA	02-Mar-2020	10,000,000	2.24%	2.50%
Westpac Banking Corporation	Floating Rate Note	A1	AA A	05-Mar-2020	10,000,000	2.24%	BBSW + 0.77%
ING	Term Deposit	A2	A	12-Mar-2020	10,000,000	2.24%	2.55%
Westpac Banking Corporation	Term Deposit	A1	AA	17-Mar-2020	10,000,000	2.24%	3.10%
Australia New Zealand Banking Group	Term Deposit	A1	AA	18-Mar-2020	10,000,000	2.24%	2.55%
Members Equity Bank	Floating Rate Note	A2	BBB	05-Apr-2020	10,000,000	2.24%	3.05%
National Australia Bank	Term Deposit	A1	AA AA	14-Apr-2020	10,000,000	2.24%	2.58%
SIRA	Term Deposit	A1	AA AA	02-May-2020	8,098,000	1.82%	2.40%
Westpac Banking Corporation	Term Deposit	A1	AA	07-May-2020	10,000,000	2.24%	2.65%
ING	Term Deposit	A2	A	21-May-2020	10,000,000	2.24%	2.70%
Bendigo and Adelaide Bank	Floating Rate Note	A2	BBB	18-Aug-2020	4,000,000	0.90%	BBSW +1.10%
Rabo Bank	Term Deposit	A1	AA .	07-Sep-2020	5,000,000	1.12%	3.50%
Suncorp-Metway Limited	Floating Rate Note	A1	. A	20-Oct-2020	4,500,000	1.01%	BBSW +1.25%
Suncorp-Metway Limited	Floating Rate Note	A1	A	20-Oct-2020	500,000	0.11%	BBSW +1.25%
National Australia Bank	Term Deposit	A1	AA	10-Dec-2020	5,000,000	1.12%	2.80%
Westpac Banking Corporation	Term Deposit	A1	AA	10-Dec-2020	10,000,000	2.24%	2.90%
Westpac Banking Corporation	Term Deposit	A1	AA	21-Jun-2021	10,000,000	2.24%	2.07%
Rabo Bank	Term Deposit	A1	AA	05-Jul-2021	10,000,000	2.24%	2.92%
Westpac Banking Corporation	Floating Rate Note	A1	AA	26-Nov-2021	5,000,000	1.12%	2.67%
Newcastle Permanent Building Society	Floating Rate Note	A2	BBB	24-Jan-2022	10,000,000	2.24%	BBSW + 1.65%

Central Coast Council Summary of Investments as at 30-June-2019							
Financial Institution	Type of Investment	Short Term Rating	Long Term Rating	Maturity Date	Portfolio Balance \$	As a % of the total Portfolio	Interest Rate %
Rabo Bank	Term Deposit	A1	AA	12-Dec-2022	10,000,000	2.24%	3.18%
Westpac Banking Corporation	Floating Rate Note	A1	AA	27-Nov-2023	5,000,000	1.12%	2.87%
NSW Treasury Corporation	Bonds	A1	AAA	15-Dec-2028	15,000,000	3.37%	3.00%
Total Term Deposit & Bonds:					429,848,227	96.45%	
TOTAL PORTFOLIO					445,660,547	100.00%	
Current					351,660,547	78.91%	
Non-Current					94,000,000	21.09%	
TOTAL PORTFOLIO 445,660,547 100.00%							

Green Investments

# SUMMARY OF RESTRICTIONS as at 31 May 2019

FUND	SOURCE	Principal Amount \$'000
	Cemeteries Surplus	769
	Contributions to works	7,068
	Developer Contributions	85,304
	Developer Contributions (Bonus Provisions)	4,918
	Developer Contributions (Prepaid)	1,802
	Developer Contributions (VPA)	2,535
	Holiday Park Surplus	10,290
GENERAL FUND	Internal commitments	84,160
	Other Crown Land	1,532
	RMS Advances	216
	Self Insurance	6,320
	Stormwater Levy	811
	Unexpended grants	14,267
	Waste Management (Tip Rehabilitation)	27,712
	TOTAL GENERAL FUND RESTRICTIONS	247,704
	Developer Contributions	38,954
	Contributions to works	0
	Developer Contributions (Prepaid)	59
	Developer Contributions (VPA)	2,412
Water FUND	Internal commitments	1,007
	Self Insurance	611
	Unexpended grants	2,355
	TOTAL WATER FUND RESTRICTIONS	45,397
	Contributions to works	
	Developer Contributions	22,678
	Developer Contributions (VPA)	389
SEWER FUND	Internal commitments	1,034
	Self Insurance	1,522
	TOTAL SEWER FUND RESTRICTIONS	25,623
	Contributions to works	100
	Developer Contributions	29,026
DRAINAGE FUND	Internal commitments	181
DIAINAGE FORD	Unexpended grants	0
	TOTAL SEWER FUND RESTRICTIONS	29,307
	Domestic Waste Management	57,021
DOMESTIC WASTE FUND		1,035
	TOTAL SEWER FUND RESTRICTIONS	58,055
	TOTAL RESTRICTED FUNDS	406,087